

## **WICOLA**

White Iron Chain of Lakes Association

P.O. Box 493 Ely, Minnesota 55731 www.wicola.org

#### **WICOLA 2020 ANNUAL MEETING**

#### FINANCIAL REPORTS

- FINANCIAL HIGHLIGHTS FOR 2020
- REVENUE & EXPENSE STATEMENT
- BALANCE SHEET

## **Finances are Strong**

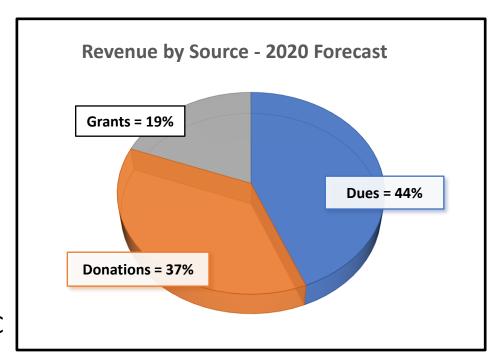
**Revenue: \$10.4K/year (forecast)** 

• Dues: 44% of Revenue

• Donations: 37% of Revenue

• Funding Grants: 19% of Revenue

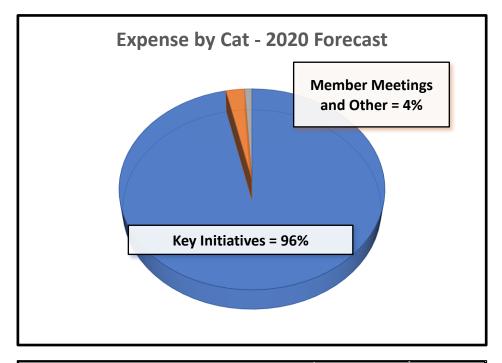
- \$2.0K/year for 5 years Water Monitoring from FERC



#### **Finances are Strong**

**Expense: \$10.2K/year (forecast)** 

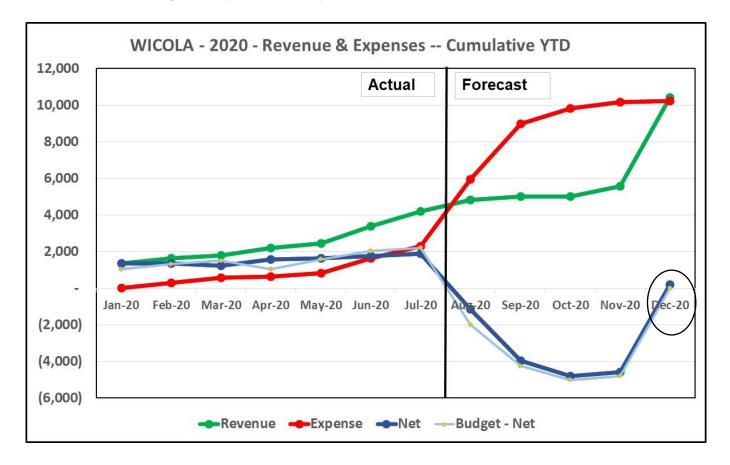
- Key Initiatives 96% of all Expenses \$9.8K
  - Water Monitoring Lab Fees: \$3.9K
    - Net Cost for Water Monitoring after Grant: \$1.9
  - Metals Testing: \$ 3.5K
  - AIS Awareness: \$1.0K
- Other Expenses 4% of Expenses -- \$0.4K
  - Member Meetings
  - PO Box and Safe Deposit Box
  - Processing Fees



Expense - Key Initiatives	2020-Forecast	
Water Monitoring	3,905	40.0%
Metals Testing	3,516	36.0%
AIS Awareness	1,000	10.2%
Web Site	286	2.9%
Newsletter	206	2.1%
Membership	194	2.0%
Industry Forums	666	6.8%
Key Initiatives	9,773	100.0%

## **Putting it All Together**

**Net: \$0.2K/year (forecast)** 



WICOLA - Annual Meeting Report				
Revenue/Expense by Category				
1/1/2020 through 12/31/2020 - Forecast based on July 2020 YTD actuals				
	2020	Pct to		
Category	Forecast	Total		
REVENUE				
Dues	4,575	43.9%		
Donations	3,849	36.9%		
Funding Grants	2,000	19.2%		
Interest	1	0.0%		
TOTAL REVENUE	10,425	100.0%		
	-, -			
EXPENSES				
Key Initiatives				
Water Monitoring - Monitoring	3,905	38.2%		
Water Monitoring - Metals Testing	3,516	34.4%		
AIS Awareness	1,000	9.8%		
Web Site	286	2.8%		
Newsletter	206	2.0%		
Membership & Recruitment	194	1.9%		
Industry Forums	666	6.5%		
Total Key Initiatives	9,773	95.7%		
Other Expenses				
Member Meetings	253	2.5%		
PO Box & Safe Deposit Box	99	1.0%		
Processing Fees	91	0.9%		
Total Other Expense	443	4.3%		
TOTAL EXPENSES	10,216	100.0%		
NET DEVENUE				
NET REVENUE				
Net Revenue	209			

#### **Account Balances**

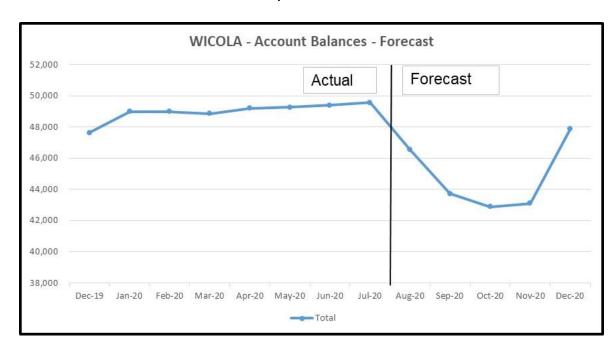
Cash Balances as of July 2020: \$49.6K

Balances by Account

• Operating Account: \$27.6K

• Savings: \$12.0K

• Metals Reserve: \$10.0K



WICOLA - Account Balances - 2020		
July 2020		
•	Actual	Actual
2020 - WICOLA Accounts	Dec-19	Jul-20
Assets		
Operating Account		
1-WICOLA - Op Acct - xxx4400	26,175.15	27,610.92
Savings & Reserves		
2-WICOLA - Savings - xxx1970		
Savings Acct. 70151970	9,060.22	5,809.42
Sonde/Water Monitoring	95.91	3,844.91
AIS Investment Expenses	2,301.19	2,301.19
Total Savings - xxx1970	11,457.32	11,955.52
3-WICOLA - Metals Reserve - xxx0205	10,000.00	10,000.00
Total Savings & Reserve	21,457.32	21,955.52
Total Assets	4 4-	
TOTAL Bank Accounts/ASSETS	47,632.47	49,566.44
1 '-   ' ''' - 0 F''		
Liabilities & Equity		
F		
Equity	10.010.70	10.010.70
* 30000 · Opening Balance Equity	10,016.72	10,016.72
* 32000 · Retained Earnings	35,413.77	37,117.56
* Net Income	2,201.98	2,432.16
Total Equity	47,632.47	49,566.44
Total Liabilities 9 Equity		
Total Liabilities & Equity	47 600 47	40 ECC 44
TOTAL LIABILITIES & EQUITY	47,632.47	49,566.44



# **WICOLA**

White Iron Chain of Lakes Association

P.O. Box 493 Ely, Minnesota 55731 www.wicola.org

## Strong Finances allows WICOLA to protect our clean water!

- Supports our ongoing key initiatives
- Protects us from the unknown
- Protects us from loss/reduction of grants
- Allows us to do more
  - Testing for Heavy Metals
  - Replace, repair and upgrade water monitoring equipment
  - Communication to our Members

## What can you do to support our efforts?

- Get involved: Volunteer!
- Learn about our efforts: Website WWW.WICOLA.ORG
- Renew your membership: Do it electronically this year!
- Add a donation when you renew!
- Ask your neighbors to join: <u>WWW.WICOLA.ORG</u>
- Help us to protect our clean water!